

# PRODUCT DATA SHEET

## **Tolomeo Wall - Aluminium**



### **DESIGN BY:**

Michele De Lucchi, Giancarlo Fassina 1987

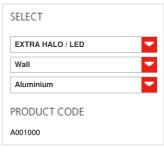
### **MATERIALS:**

Aluminium

## **DESCRIPTION:**

Cantilevered arms in polished aluminium; diffuser in matt anodised aluminium; joints and wall support in polished aluminium. System of spring balancing. The code refers to the luminaire's body only

Possibility to mount LED source on E27 Socket



### Light emission











### TECHNICAL DATA SHEET

### **FEATURES**

Product name: Tolomeo Wall -

Aluminium Article Code: A001000 Aluminium Colour: Material: Aluminium Series: Design

## DIMENSIONS

Length: cm 81 Height: cm 67 cm 131 Max Extension Height: Max Extension Length: cm 126 Impact Resistance: N/D Glow Wire Test: N/D °

## DIMENSIONS



### **COLOUR**



## LAMPS NOT INCLUDED



Category: Number: Lbs: Qa60 Watt: 77W Socket: E27 Type: Hsgsa/c/ub Colour Rendering: 1a Colour temperature (K): 2900K 2000h Duration (h):

HALO

## ALTERNATIVE LAMPS



Category: LED 8W Watt: Luminous Flux (Im): 1000lm Socket: E27 Class: Α

## LUMINAIR

Watt: 77W Voltage: 220V-240V ACCESSORIES



TOLOMEO SUPPORTO PARETE NEW A025150



# PRODUCT DATA SHEET

# Tolomeo parete - Fluo darklight Aluminium



## **DESIGN BY:**

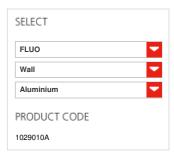
Michele De Lucchi, Giancarlo Fassina 1987

### **MATERIALS:**

Aluminium

## **DESCRIPTION:**

Cantilevered arms in polished aluminium; diffuser in matt anodised aluminium; joints and wall support in polished aluminium. System of spring balancing. The code refers to the luminaire's body only




### Light emission











### TECHNICAL DATA SHEET

**FEATURES** 

Product name:

Tolomeo parete - Fluo

darklight Aluminium

Design

cm 81

cm 67

12000h

Article Code: 1029010A Aluminium Colour: Material: Aluminium Series:

DIMENSIONS

Length: Height: Max Extension Height:

cm 131 Max Extension Length: cm 126 Impact Resistance: N/D Glow Wire Test: N/D °

## LAMPS INCLUDED

FLUO Category: Number: Lbs: Tc-del Watt: 18W G24q-2 Socket: Fsh Colour Rendering: 1b Colour temperature (K): 3000K

## LUMINAIR

Duration (h):

220V-240V Voltage: Luminous Flux (lm): 1200lm CCT: 3000K

## DIMENSIONS



### **COLOUR**





TOLOMEO SUPPORTO PARETE NEW A025150

# Artemide

# PRODUCT DATA SHEET

# **Tolomeo parete - Led Aluminium**



## **DESIGN BY:**

Michele De Lucchi, Giancarlo Fassina 2010

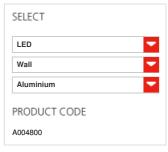
### **MATERIALS:**

Aluminium

## **DESCRIPTION:**

Cantilevered arms in polished aluminium; diffuser in matt anodised or polished alumi-nium; joints and wall support in polished aluminium. System of spring balancing. The code refers to the luminaire's body only

Led - with dimmer.



### Light emission

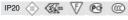


+0-









## TECHNICAL DATA SHEET

### **FEATURES**

Product name: Tolomeo parete - Led

Aluminium Article Code: A004800 Colour: Aluminium Material: Aluminium Series: Design

## DIMENSIONS

Length: cm 81 Height: cm 67 cm 131 Max Extension Height: Max Extension Length: cm 126 Impact Resistance: N/D Glow Wire Test: N/D °

## LAMPS INCLUDED

LED Category: LED Number: Watt: 12W Color Rendering: N/s Color temperature (K): 3000K

## LUMINAIR

Watt: 10W 220V-240V Voltage: Luminous Flux (Im): 480lm 3000K

## DIMENSIONS



## **COLOUR**



## CCT:

## ACCESSORIES

