Artemide

PRODUCT DATA SHEET

Pipe Floor LED



DESIGN BY:

Herzog & De Meuron

MATERIALS:

Flexible steel structure covered with a silicon sheat, head element in injection molded polycarbonate, internal reflectors in polished alluminum. Internal diffuser in injection molded polycarbonate.

DESCRIPTION:

Pipe Floor LED

injection molded polycarbonate, internal

Design

Indoor

Residence

Diffused

cm 220 cm 21 cm 30 960 °

reflectors in polished alluminum. Internal diffuser in injection molded polycarbonate.

Hospitality Hotel, Hospitality

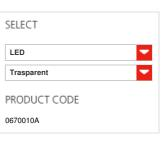
Restaurant, Office, Private

Adjustable Direct And

0670010A Trasparent Flexible steel structure covered with a silicon sheat, head element in

Steel base "soft touch" effect painted; stem covered by a natural platinic silicone sheath (antiyellowing); diffuser in transparent polycarbonate with rubber-effect coat; transparent lens; internal refl ector made of specular aluminium with random perforations. The new internal diffuser is reinterpreting the old fluorescent lamp using a modern LED source, this guarantees the same optical performance with less power consumption and a better quality of light.

The body lamp is a single tubular steel structure, composed of a rigid lower part and an adjustable higher part. Touch dimmer placed on the steel.



Light emission



Dimmable

TECHNICAL DATA SHEET

FEATURES

Product name:
Article Code:
Colour:
Material:

Series: Environment: Area contract:

OPTICS

Emission:

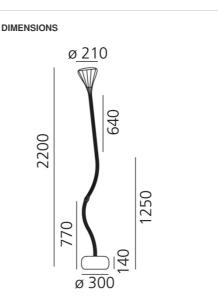
D	IM	E١	IS	O	NS

Height:
Diameter:
Base Diameter:
Glow Wire Test:

LAMPS INCLUDED

Category:	LED
Watt:	37 W
Luminous Flux (Im):	1887 lm
Socket:	
Color temperature (K):	3000 K
Class:	A





COLOUR

Luminous Flux (Im):	1887 lm	
CCT:	3000 K	
Efficiency:	66%	
Efficacy:	70lm/W	



PRODUCT DATA SHEET

Pipe Floor



TECHNICAL DATA SHEET

FEATURES

Series: Environment: Area contract:

OPTICS

Emission:

DIMENSIONS

Height:
Diameter:
Base Diameter:
Impact Resistance:
Glow Wire Test:

LAMPS INCLUDED

Category:
Number:
Lbs:
Watt:
Socket:
Туре:
Luminous Flux (Im):
Colour Rendering:
Colour temperature (K):
Duration (h):

LUMINAIR

Starter: Watt: Voltage: Luminous Flux (Im): CCT:

Electronic Integrated 42W 220V-240V 3200lm 3000K

DESIGN BY:

Herzog & De Meuron 2005

MATERIALS:

Steel, silicone, polycarbonate, steel

DESCRIPTION:

Pipe Floor

0673010A Transparent Steel, silicone, polycarbonate, steel

Design

Indoor

Residence

Diffused

cm 220 cm 21

cm 30 IK6 960 °

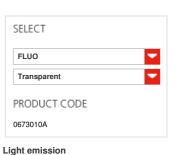
FLUO 1 Tc-tel 42W Gx24q-4 Fsmh 3200lm 1b 3000K 10000h

Restaurant, Office, Private

Adjustable Direct And

Steel base "soft touch" effect painted; stem covered by a natural platinic silicone sheath (antiyellowing); diffuser in transparent polycarbonate with rubber-effect coat; transparent lens; internal refl ector made of specular aluminium with random perforations.

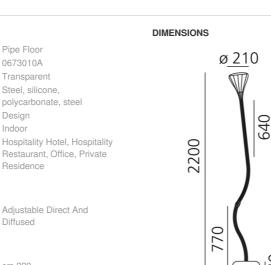
The body lamp is a single tubular steel structure, composed of a rigid lower part and an adjustable higher part. Touch dimmer placed on the steel.



(



Dimmable + 0-



250

40

ø 300



AWARDS

_2006 Reddot Award Product Design "Best of the best" Essen (Deutschland) _2008 Designpreis der Bundesrepublik Deutschland Frankfurt (Deutschland)